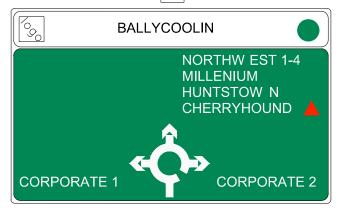
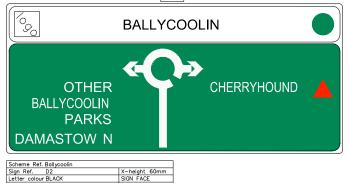





E1



Scheme Ref.	Ballycoolin			]
Sign Ref.	E1	X-height	60mm	
Letter colour	BLACK	SIGN FAC	Έ	
Background	WHITE	Width	2690mm	]
Border	BLACK		1635mm	
Material	Class RA2 (12899-1:2007)	Area	4.40sq.m	
Drawing file	W: \ArchDwgs\14_067\14_06	7_012-15	Signage wi	th Zones.dw
NOTE Edge of sig	gn must be at least 750 mm	from edge of	f carriageway	3



D2

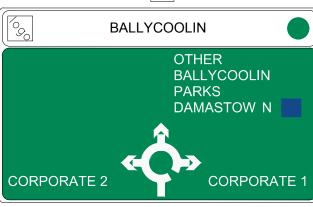




D3

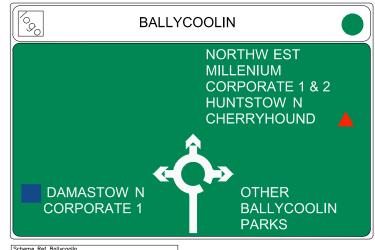
Sign Ref.	D3	X-heigh	t 60mm	
Letter colou	BLACK	SIGN FA	CE	
Background	WHITE	Width	1655mm	
Border	BLACK	Height	1530mm	
Material	Class RA2 (12899-1:2007)	Area	2.53sq.m	
Drawing file	W: \ArchDwgs\14_067\14_06	7_012-15	Signage wi	th Zones.c
NOTE Edge of si	gn must be at least 750 mm	from edge of	of carriageway	

NOTE: THE SIGNS SHOWN ARE WORKING SAMPLES ONLY. SIGN LAYOUT, BACKGROUND COLOURS, SHAPES AND COLOURS DENOTING ZONES, ETC., ARE ALL SUBJECT TO CHANGE FOLLOWING CONFIRMATION OF THE BRANDING NAME AND LOGO, AND CONFIRMATION OF THE EXTENT OF THE SIGNAGE STRATEGY.

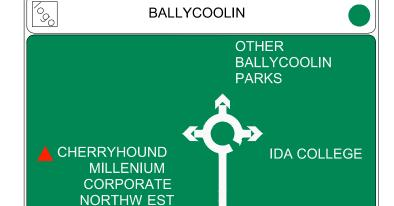


E2

Scheme Res	f. Ballycoolin			1
Sign Ref.	E2	X-heigh	t 60mm	
Letter colou	ir BLACK	SIGN FA	CE	
Background	WHITE	Width	2690mm	
Border	BLACK	Height	1635mm	
Material	Class RA2 (12899-1:2007)	Area	4.40sq.m	
Drawing file	W: \ArchDwgs\14_067\14_06	7_012-15	Signage wi	h Zones.dwg
NOTE Edge of :	sign must be at least 750 mm	from edge of	f carriageway	



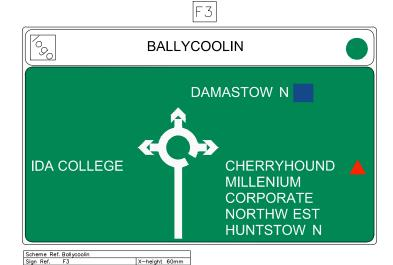
Scheme Ref.	Ballycoolin				
Sign Ref.	F1	X-height	60mm		
Letter coloui	BLACK	SIGN FAC	Æ		
Background	WHITE	Width	3055mm		
Border	BLACK	Height	1985mm		
Material	Class RA2 (12899-1:2007)	Area	6.06sq.m		
Drawing file	W: \ArchDwgs\14_067\14_06	7_012-15	Signage wi	h	Zones.dw
NOTE Edge of si	gn must be at least 750 mm	from edge of	f carriageway		

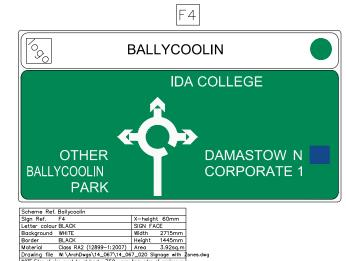


F2

Scheme Ref.	Ballycoolin				
Sign Ref.	F2	X-height 60mm			
Letter coloui	BLACK	SIGN FACE			
Background	WHITE	Width	2980mm		
Border			2005mm		
Material	Class RA2 (12899-1:2007)				
Drawing file	W: \ArchDwgs\14_067\14_06	7_012-15	Signage wi	h :	Z
NOTE Edge of si	gn must be at least 750 mm	from edge o	f carriageway		

**HUNTSTOW N** 







DRAFT FOR DISCUSSION 14 067 021

Clifton Scannell Emerson

**Associates**